Spring Update: A World in Trauma





2021 Edelman Trust Barometer

Spring Update: A World in Trauma

Methodology

<u>|</u>

Online survey in 14 countries:

Brazil, Canada, China, France, Germany, India, Japan, Mexico, Saudi Arabia, S. Africa, S. Korea, UAE, UK, and U.S.

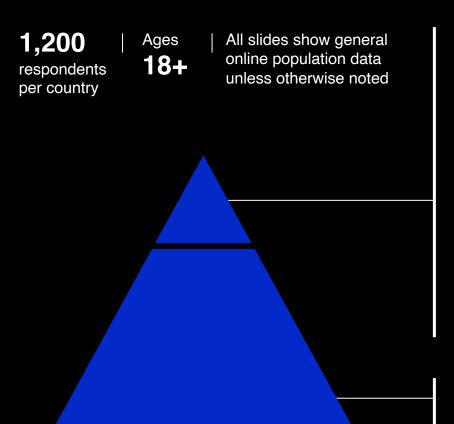
16,800+ respondents total

All fieldwork was conducted between April 30 and May 11, 2021

January 2021 Trust Barometer fieldwork was conducted between October 19 and November 18, 2020

Market-specific data margin of error: General population +/- 2.8% (n=1,200), informed public +/- 9.8% (n=100), mass population +/- 3.0% to 3.7% (n=min 708, varies by market).

General Online Population





Informed Public

100 respondents in each country

Represents 19% of total global population

Must meet 4 criteria

- Ages **25-64**
- College-educated
- In top 25% of household income per age group in each country
- Report significant media consumption and engagement in public policy and business news



Mass Population

All population not including informed public

Represents **81%** of total global population



¹⁴⁻market global data margin of error: General population \pm 0.8% (n=16,800), informed public \pm 0.8% (n=1,400), mass population \pm 0.8% (n=13,633).

STATE OF TRUST: AN UNEQUAL RECOVERY

T

DOUBLE-DIGIT TRUST INEQUALITY IN 13 OF 14 COUNTRIES

Trust Index

Informed public 17 points more trusting than the mass population

Double-digit trust inequality in 13 of 14 countries measured

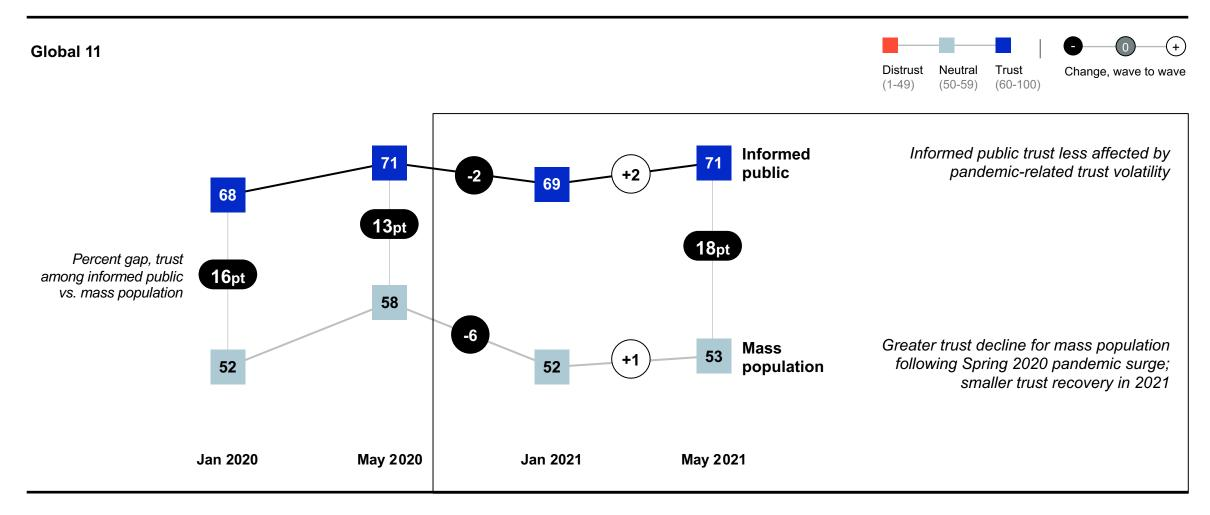
2021 Edelman Trust Barometer Spring Update: A World in Trauma. The Trust Index is the average percent trust in NGOs, business, government and media. TRU_INS. Below is a list of institutions. For each one, please indicate how much you trust that institution to do what is right. 9-point scale; top 4 box, trust. Informed public and mass population, 14-mkt avg.



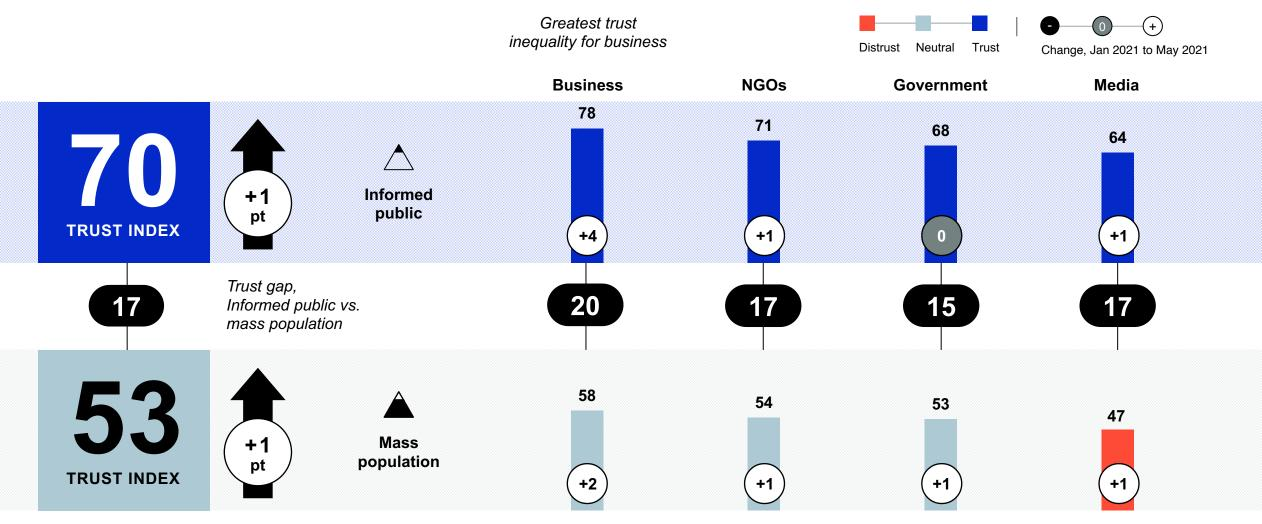


4 countries with record trust inequality

A DEEPENING TRUST GAP

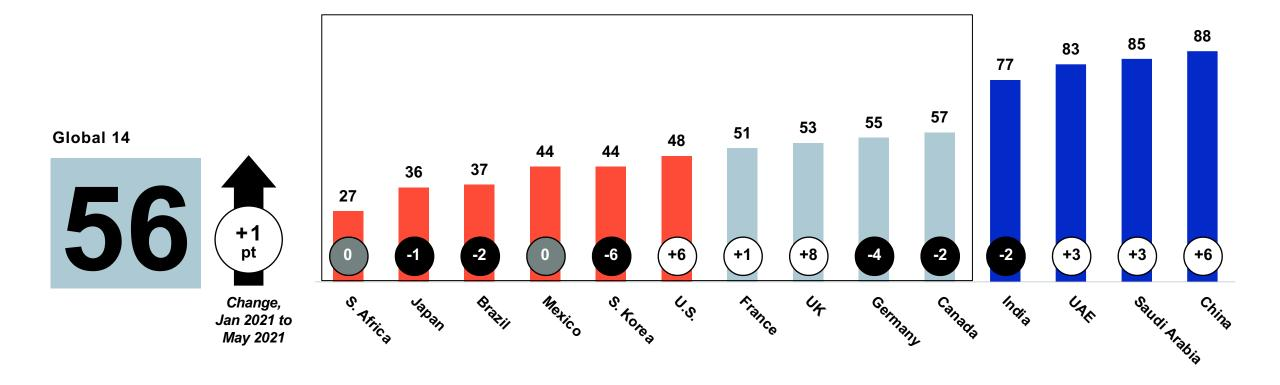


DOUBLE-DIGIT TRUST GAPS ACROSS INSTITUTIONS



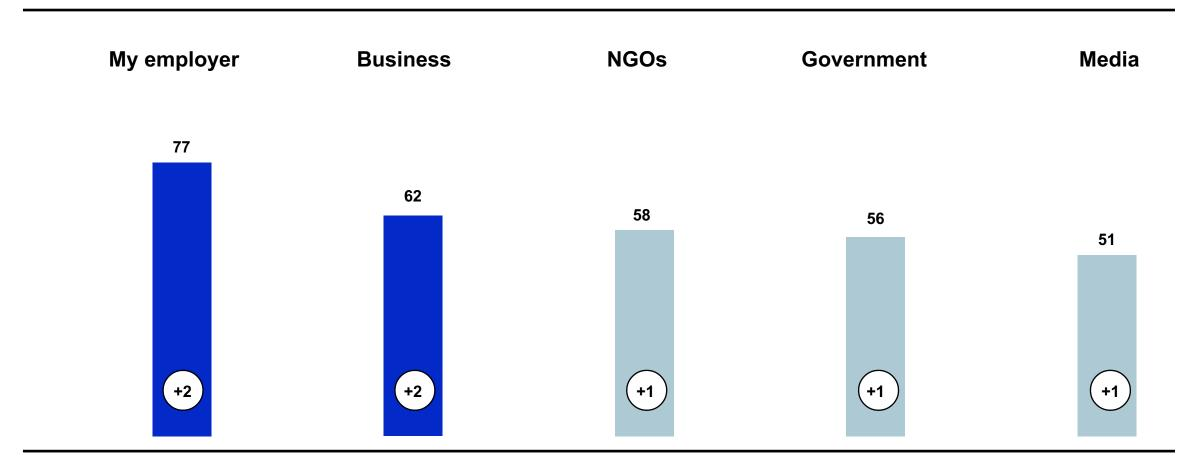
GOVERNMENT NOT TRUSTED IN 10 OF 14 COUNTRIES





MY EMPLOYER MOST TRUSTED INSTITUTION





PANDEMIC LEGACY: A WORLD AWASH IN FEAR

 T

12 OF 14 COUNTRIES STILL IN PANDEMIC MINDSET

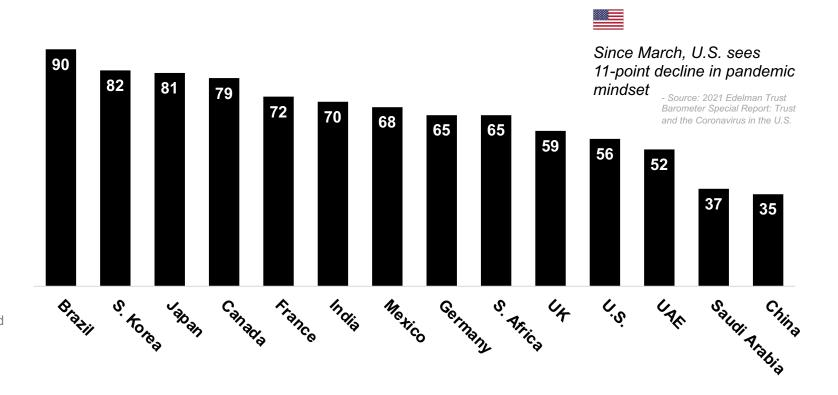
Which best describes how you are feeling?

Global 14

65% I am still in a pandemic mindset

VS

I feel that the pandemic is largely behind us and I am taking advantage of every opportunity I can to get back to my prepandemic life as quickly as possible



EVEN THE VACCINATED DO NOT FEEL SAFE RESUMING NORMAL ACTIVITIES

Which would or do you feel safe doing right now?

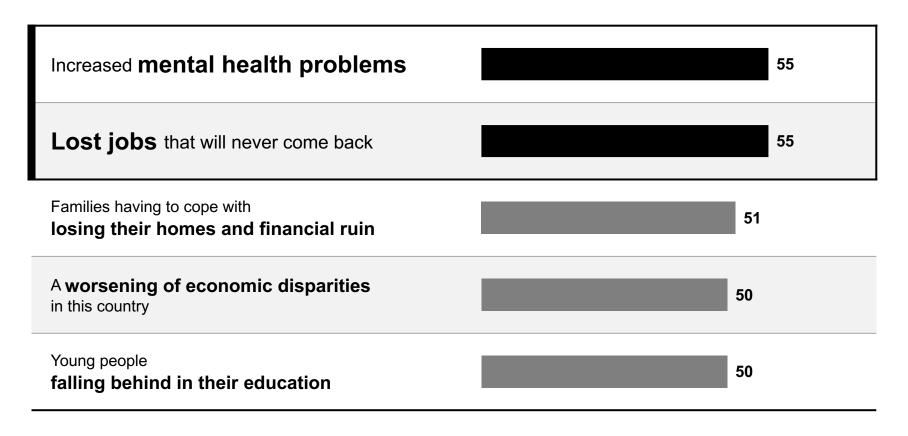
Among those who have been fully vaccinated 48 52 **Shopping in stores** 43 50 Going to doctors' offices 34 37 Going to my workplace 28 35 **Dining indoors at restaurants** 23 29 Staying at hotels 22 25 Sending kids to schools 19 22 **Using public transportation** 16 22 Flying commercial airlines

Vaccination does not confer peace of mind about resuming normal activities

2021 Edelman Trust Barometer Spring Update: A World in Trauma. SAFE. Which of the following would you, or do you, feel safe doing right now. Pick all that apply. General population, 14-mkt avg., and by those who are "fully vaccinated" (VACCINE4/1).

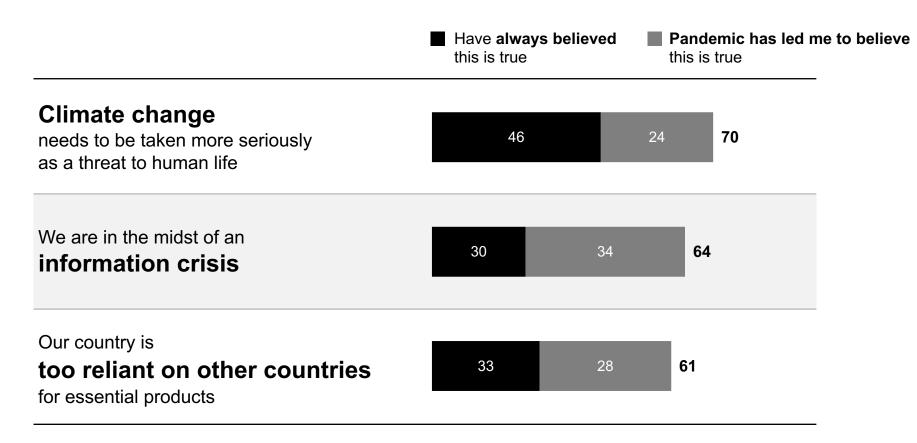
PANDEMIC FALLOUT: TWIN CRISES OF MENTAL HEALTH AND JOB LOSS

Percent who believe each will be among the worst negative consequences of the pandemic



PANDEMIC FALLOUT: MORE PEOPLE NOW ALARMED BY CLIMATE, INFORMATION AND SUPPLY CHAIN THREATS

Percent who have always believed each is true, and percent who believe it is due to the pandemic

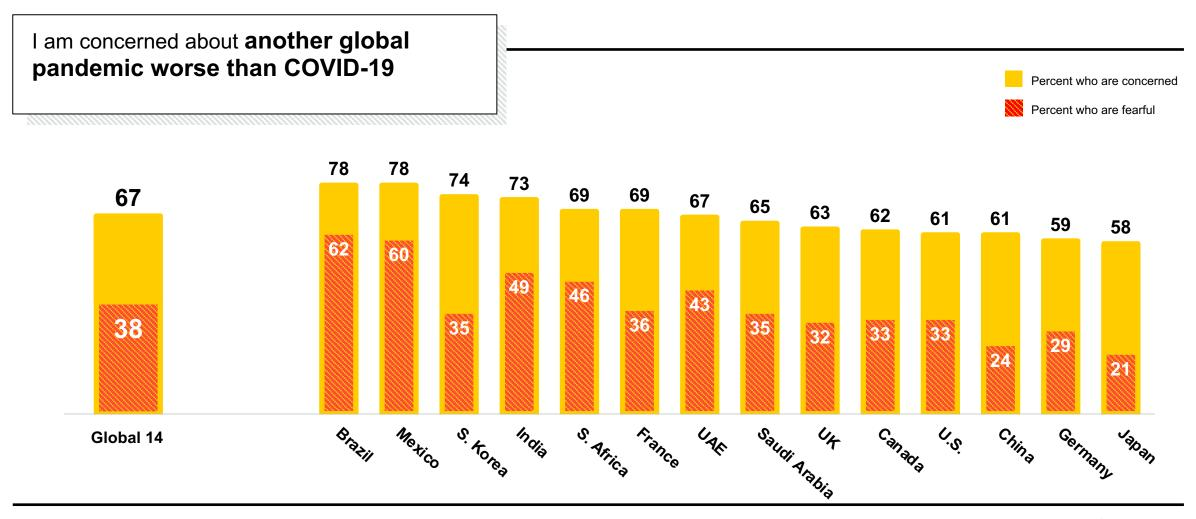


2021 Edelman Trust Barometer Spring Update: A World in Trauma. LESSONS. Living through a global pandemic can give people a new perspective on things. For each of the items listed below, please indicate if this is something you felt was true before the pandemic began, something that the pandemic has led you to believe is true, or something that the pandemic has led you to believe is no longer true. 4-point scale; code 1, always believed to be true; code 2, believe to be true because of the pandemic. General population, 14-mkt avg.



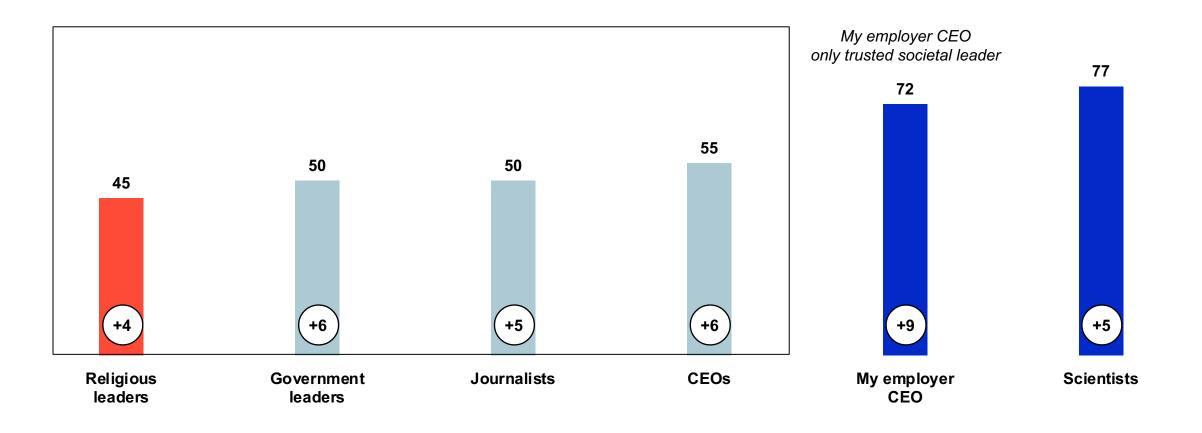
NEARLY 7 IN 10 FEAR ANOTHER PANDEMIC

Percent who are concerned



KEY SOCIETAL LEADERS NOT TRUSTED

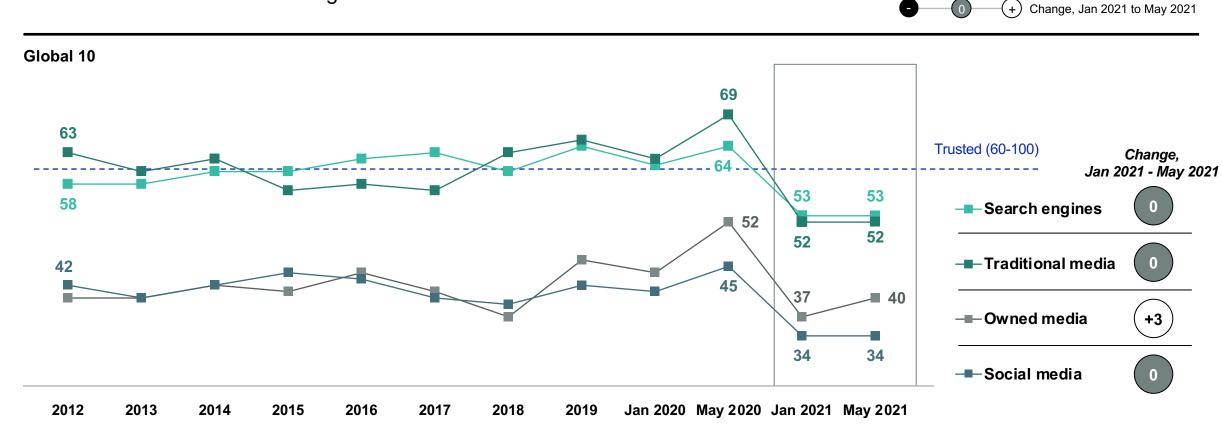




NO END TO THE INFODEMIC

TRUST IN NEWS SOURCES STILL AT RECORD LOWS; ONLY OWNED MEDIA GAINS IN TRUST

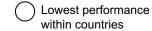
Percent trust in each source for general news and information

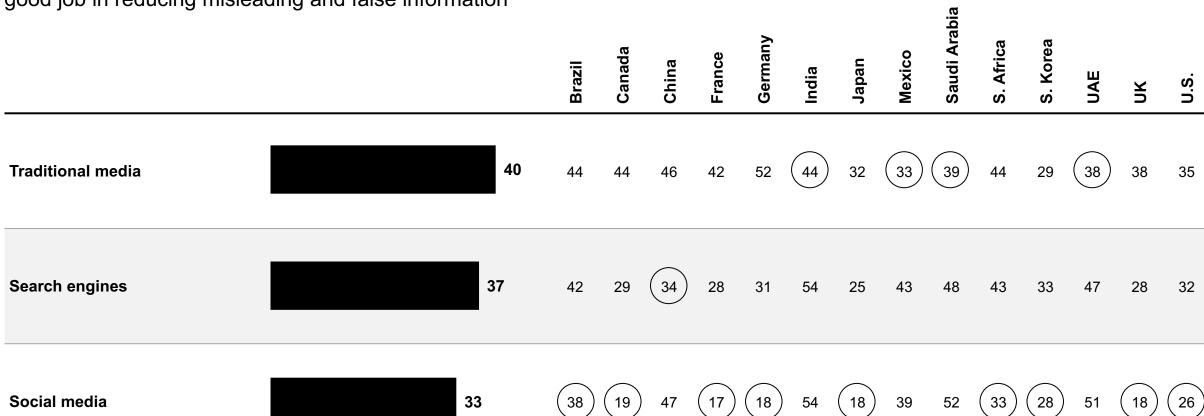




MEDIA FAILS TO IMPROVE INFORMATION QUALITY

Percent who believe each media source to be doing a good job in reducing misleading and false information



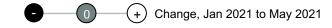


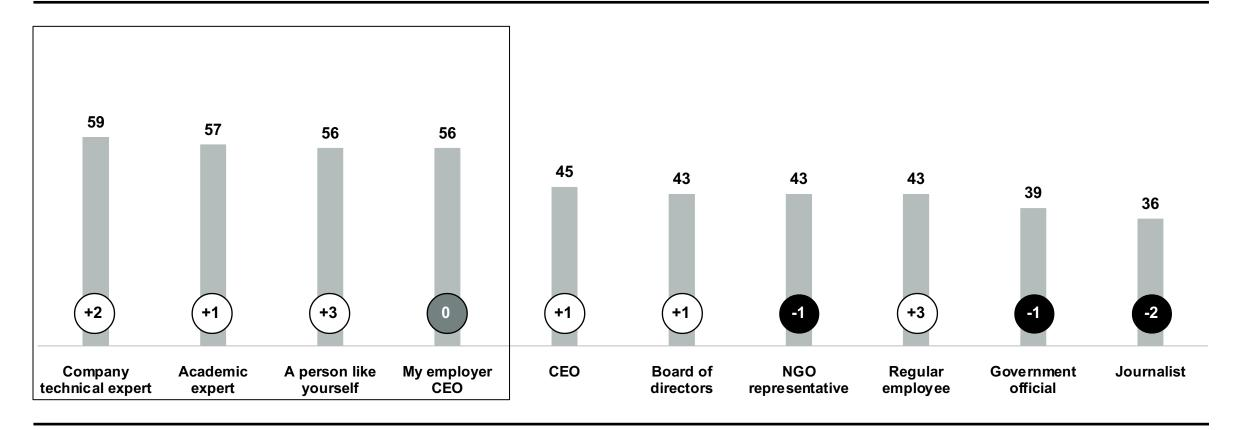
2021 Edelman Trust Barometer Spring Update: A World in Trauma. CLEANUP. Which of the following media sources do you believe is doing a good job when it comes to cutting down on the amount of misleading and false information that people who get their news and information from them might be exposed to? Pick all that apply. Question asked of half of the sample. General population, 14-mkt avg.



EXPERTS, PEERS, EMPLOYER CEOS MOST CREDIBLE SPOKESPEOPLE

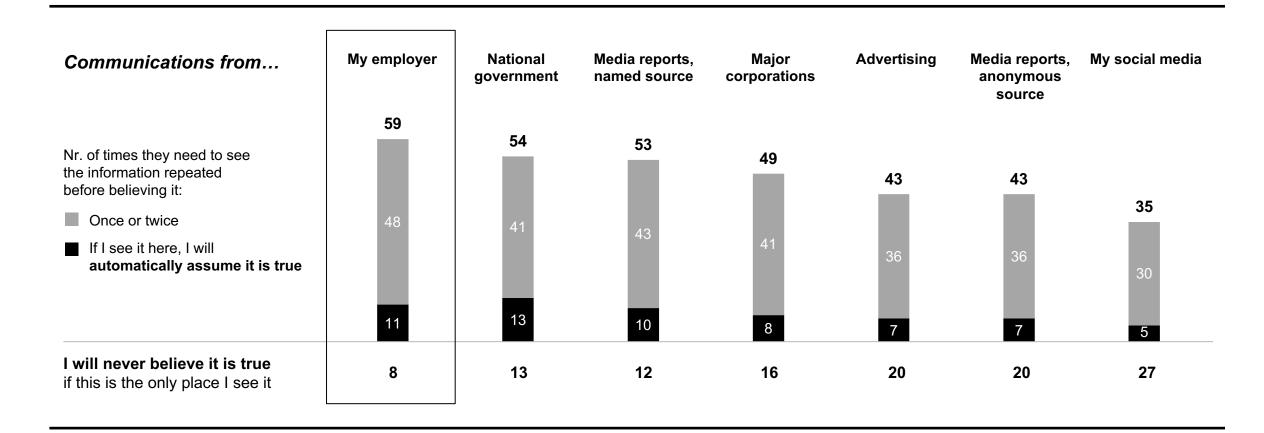
Percent who rate each as very/extremely credible as a source of information **about a company**





EMPLOYER MEDIA MOST BELIEVABLE

Percent who believe information from each source automatically, or after seeing it twice or less



 \perp

GOVERNMENT UNDERPERFORMS

BUSINESS OUTPERFORMS GOVERNMENT ACROSS KEY SOCIETAL CHALLENGES

Percent who say institutions are doing well on each

	Business	Government	Performance gap, business vs. government
Driving economic growth and job creation	42	35	7
Responding to the health and public safety aspects of the COVID-19 pandemic	43	40	3
Guarding information quality	37	34	3
Addressing systemic inequalities	33	30	3
Improving our healthcare system	37	37	0
Ensuring our education system is preparing people for jobs of the future	33	34	-1
Addressing climate change	31	32	-1

Business seen as performing as well or better, even in roles traditionally performed by government

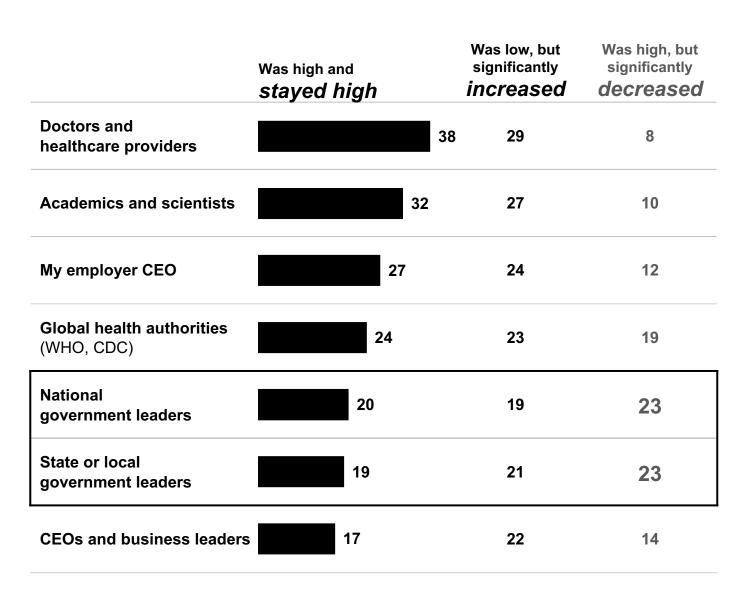
2021 Edelman Trust Barometer Spring Update: A World in Trauma. PER_BUS. How well do you feel business is currently doing each of the following? Please indicate your answer using the 5-point scale; top 2 box, doing well. Question asked of half the sample. PER_GOV. How well do you feel the government is currently doing each of the following? Please indicate your answer using the 5-point scale below. 5-point scale; top 2 box, doing well. Question asked of half the sample. General population, 13-mkt avg. Data not collected in China.



ONLY GOVERNMENT LEADERS SEEN AS LESS HONEST AND CREDIBLE THAN A YEAR AGO

Percent who say their perception of the honesty and credibility of each has stayed high, increased or decreased in the last year

2021 Edelman Trust Barometer Spring Update: A World in Trauma. CRISIS_CRED. Comparing your feelings now to what they were a year ago, how has your perceptions of the honesty and credibility of these leaders changed or not based on what they have said and how they have acted since the start of the pandemic. Please indicate your answer using the 4-point scale below. 4-point scale; code 1, remained high over the past year; code 3, significantly increased over the past year; code 4, significantly decreased over the past year. Question asked of half of the sample; "My employer CEO" only asked of those who are an employee (Q43/1). General population, 14-mkt avg.



GLOBAL DIVERGENCE ON WHETHER GOVERNMENT CAN BE TRUSTED TO LEAD

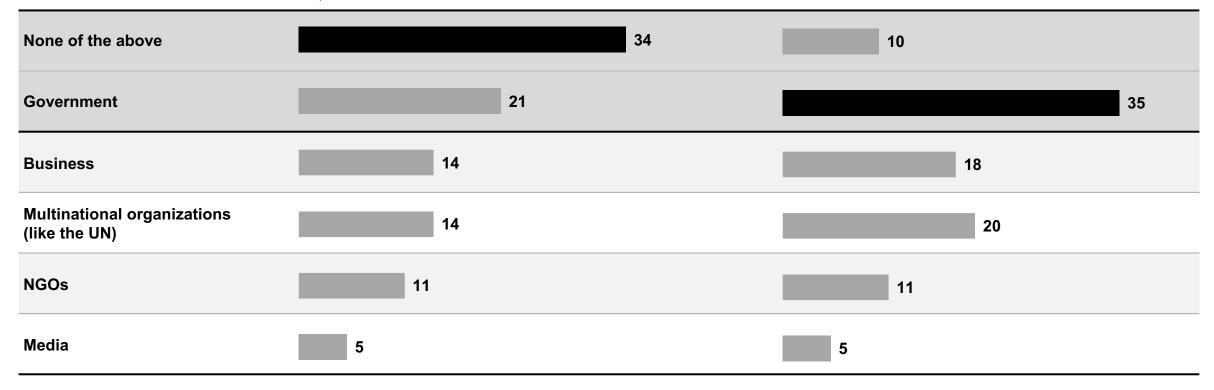
Percent who trust each institution to lead the world into a better future

Developed countries

Canada, France, Germany, Japan, S. Korea, UK, U.S.

Developing countries

Brazil, China, India, Mexico, Saudi Arabia, S. Africa, UAE



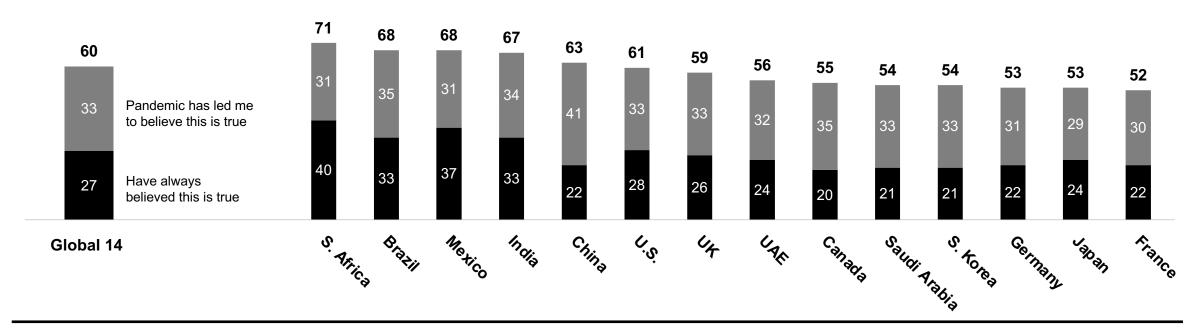
 \perp

BUSINESS: BURDENED BY GREAT EXPECTATIONS

PRESSURE MOUNTS FOR BUSINESS TO TAKE ON SOCIETAL CHALLENGES

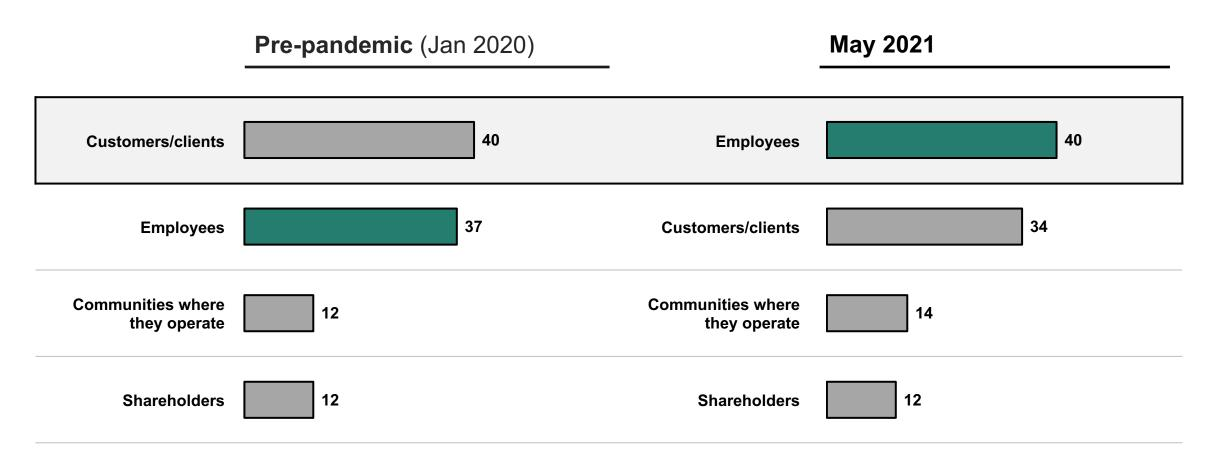
Percent who have always believed this is true, and percent who believe it is due to the pandemic

Our country will not be able to overcome our challenges without business' involvement



EMPLOYEES NOW MOST IMPORTANT STAKEHOLDER

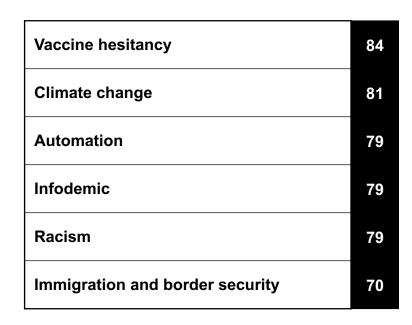
Percent who ranked each group as most important to a company achieving long-term success





NEARLY 8 IN 10 EMPLOYEES EXPECT THEIR COMPANY TO ACT ON SOCIETAL ISSUES

Percent of employees who expect their employer to take one or more actions on each issue:



on average,

79%

of employees expect their employer to take action

PUBLIC EXPECTS CEOS TO PRIORITIZE SOCIETAL ISSUES EVEN MORE

Percent who feel that **CEOs need to be making a higher priority than they currently are**

Majority feel this way Over a third feels this way	Global 14	Brazil	Canada	China	France	Germany	India	
Gender and ethnic pay equality	51	58	57	42	55	51	48	
Ensure their company is trusted	42	59	47	30	33	44	36	
Ensure their company is paying its fair share of taxes	40	42	51	27	49	43	33	
Reduce their carbon footprint	40	47	48	30	50	46	30	
Ensure their company's workforce is inclusive and diverse	30	35	35	31	25	21	28	
Increase their company's profits and stock price	21	18	19	23	12	11	24	

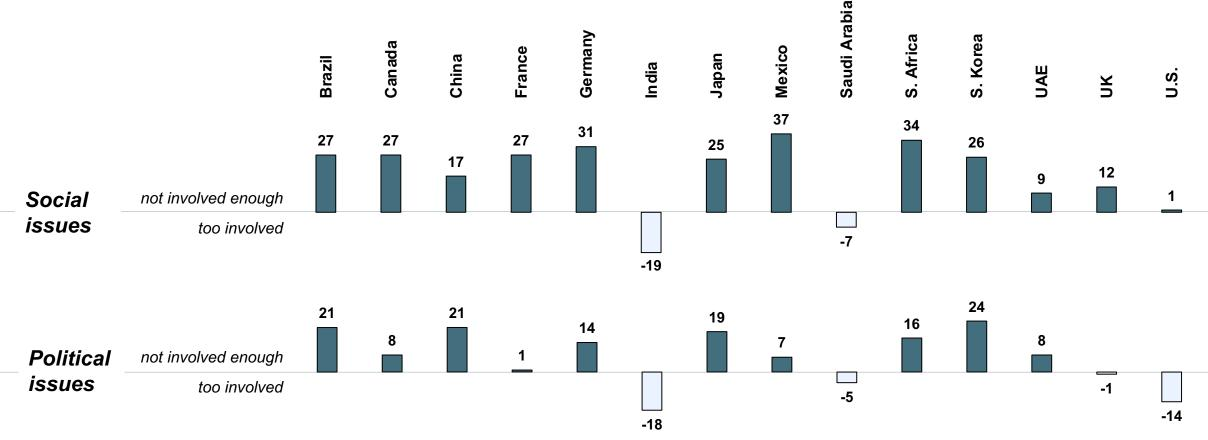
Brazil	Canada	China	France	German	India	Japan	Mexico	Saudi A	S. Africa	S. Kore	UAE	N X	U.S.
58	57	42	55	51	48	40	56	45	65	39	50	50	52
59	47	30	33	44	36	21	48	37	58	44	42	48	42
42	51	27	49	43	33	29	40	27	50	36	30	52	47
47	48	30	50	46	30	33	50	28	49	39	36	43	37
35	35	31	25	21	28	20	28	26	43	30	30	37	34
18	19	23	12	11	24	19	17	27	25	30	27	19	25

2021 Edelman Trust Barometer Spring Update: A World in Trauma. CEO_BETTER. Below is a list of potential expectations that you might have for a company CEO. Which ones do you feel that CEOs in general need to be making a higher priority than they currently are? Pick all that apply. Question asked of half of the sample. General population, 14-mkt ag. "Gender and ethnic pay equality" is a net of attributes 10 and 11.



MORE SUPPORT FOR CEOS TO PRIORITIZE SOCIAL THAN POLITICAL ISSUES

Percentage point difference between those who say CEOs are not involved enough vs. too involved in social and political issues



2021 Edelman Trust Barometer Spring Update: A World in Trauma. CEO_ENGAGES. In general, how would you characterize CEOs' current level of involvement in social issues? Question asked of half of the sample. CEO_ENGAGEP. In general, how would you characterize CEOs' current level of involvement in political issues? Question asked of half of the sample. General population, by market.

PANDEMIC UNLOCKS OPPORTUNITY FOR A BETTER FUTURE

Which do you agree with more?

Nothing good will come from this pandemic. It will ruin lives, further divide us as a society, and drain resources that could have been used to address other social problems.

OR

As horrible as it is, **this** pandemic will lead to valuable innovations and changes for the better in how we live, work and treat each other

36% 64%

Percent who say each is a positive change they believe will result from the pandemic

Improvements to our healthcare system				
Greater preparedness for future pandemics				
Innovations around how we work				
Accelerated development of technologies				
More attention on climate change	37			

TOWARD A POST-PANDEMIC WORLD

1

Beware the pedestal

Business has proven itself invaluable in the pandemic but can't solve all societal problems on its own.

2

Lean into comparative advantage

Business must make choices and lead where they have expertise—jobs, training, fair wages and innovation—and continue to take action on inclusion and sustainability.

3

Employees are now job one

Business must prioritize employees, now their most important stakeholder.

4

Government must lead on foundational challenges

Government involvement is essential on broad societal issues such as vaccination, return to workplace, privacy, income inequality and climate change.

SUPPLEMENTAL DATA

T

Change, Jan 2021 to May 2021

TRUST IN BUSINESS IN 9 OF 14 COUNTRIES

Percent trust Trust Neutral Change, Jan 2021 to May 2021 Pre-pandemic trust > current 45 49 64 **82**] Trust, pre-pandemic (Jan 2020) 50 65 **72 82** 58 68 53 50 82 73 72 71 63 62 55 Global 14 +2 -3 -2 +2 +3 +2 +2 +3 +1 +5 +2 +10



GOVERNMENT NOT TRUSTED IN 10 OF 14 COUNTRIES

Percent trust Trust Neutral Change, Jan 2021 to May 2021 Pre-pandemic trust > current 90 (43) (81) Trust, pre-pandemic (Jan 2020) 20 37 39 35 50 76 **78** 45 36 88 83 77 Global 14 57 55 37 -2 +1 +8 +6 Change, Jan 2021 to May 2021

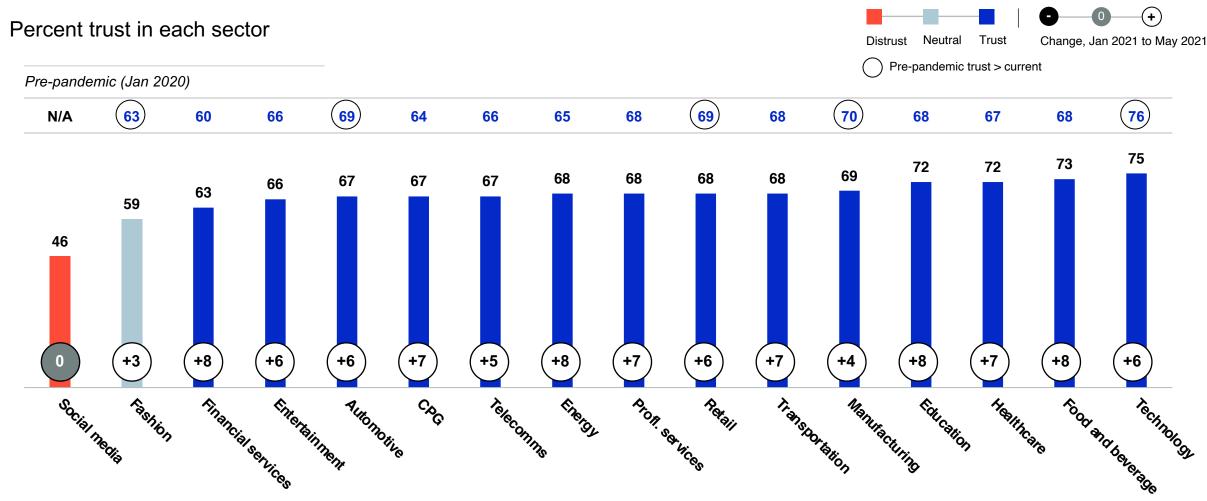


TRUST IN MY EMPLOYER INCREASES IN 8 OF 14 COUNTRIES

Percent trust Distrust Neutral Change, Jan 2021 to May 2021 Pre-pandemic trust > current Global 14 **64**) **(76**) **(75**) (77) 84 86 59 66 **80** 77 Pre-pandemic (Jan 2020) **75 78** 74 **79** 90 91 84 83 83 79 76 74 70 Global 14 pts +5 -3 +2 +5 +3 +8 +2 0 +4 +10 Change, Jan 2021 to May 2021

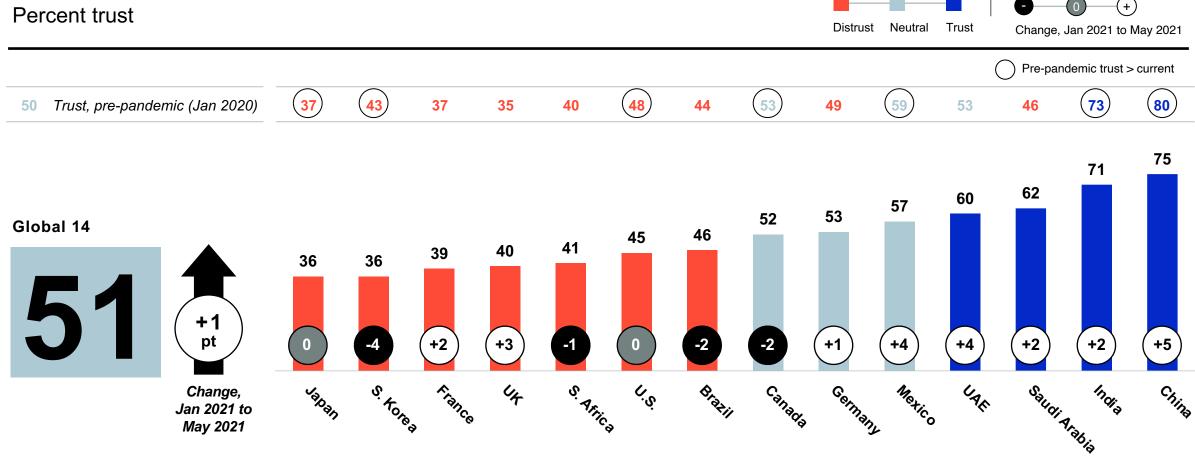


MOST INDUSTRY SECTORS AT OR ABOVE PRE-PANDEMIC TRUST LEVELS

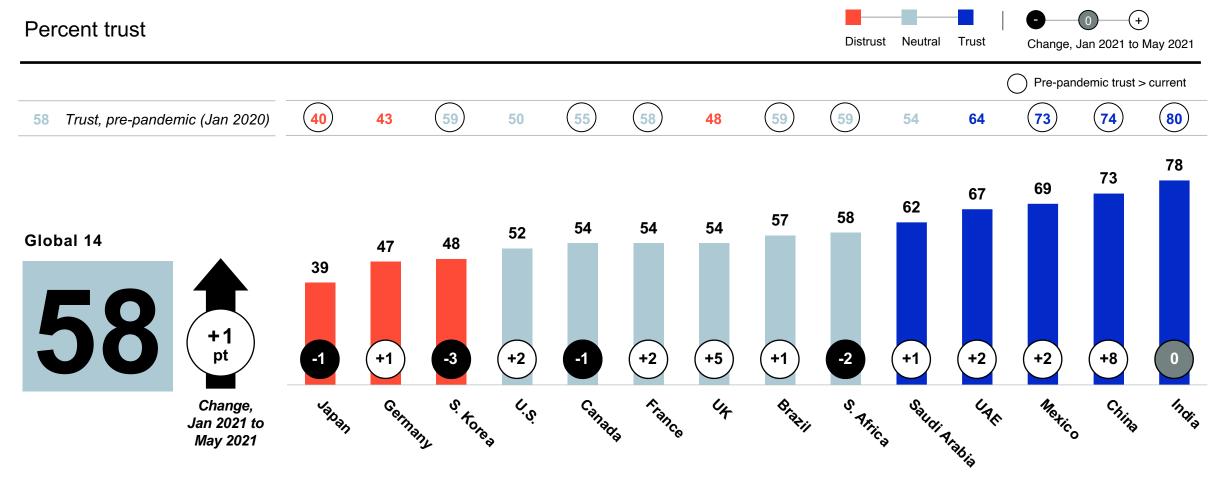




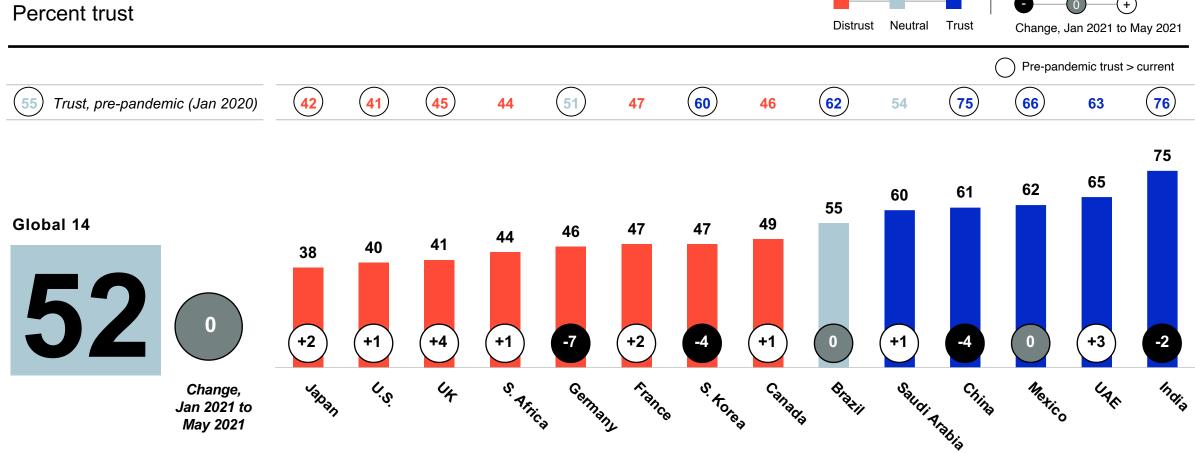
TRUST IN MEDIA INCREASES IN 8 OF 14 COUNTRIES



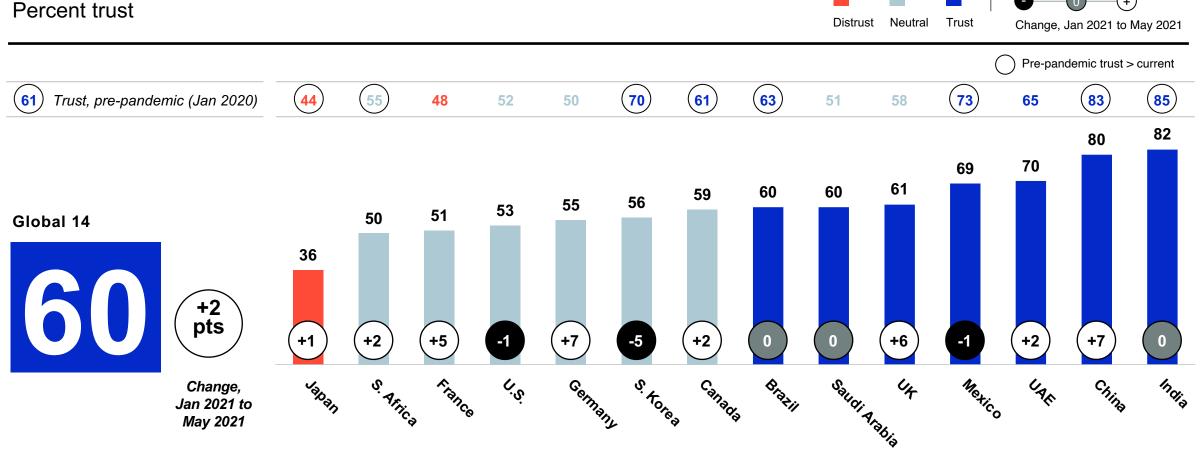
TRUST IN NGOS INCREASES IN 9 OF 14 COUNTRIES



TRUST IN THE EU INCREASES IN 8 OF 14 COUNTRIES

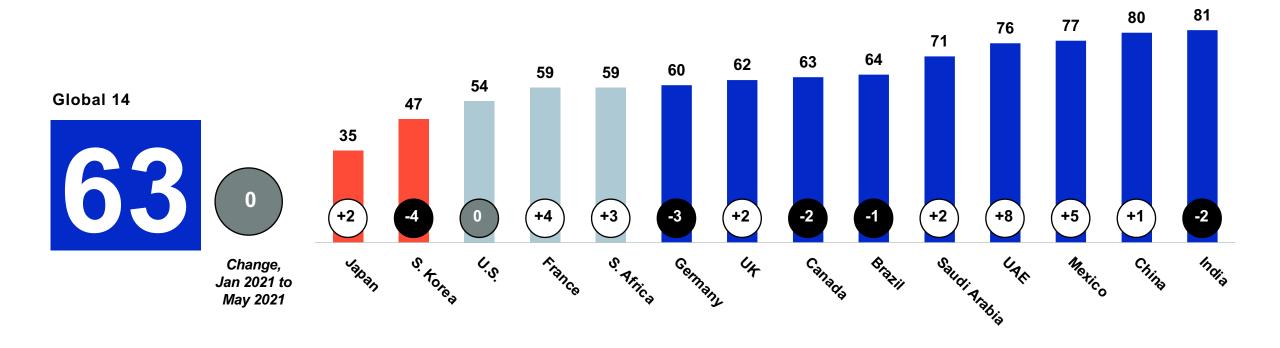


TRUST IN THE UN **INCREASES IN 8 OF 14 COUNTRIES**



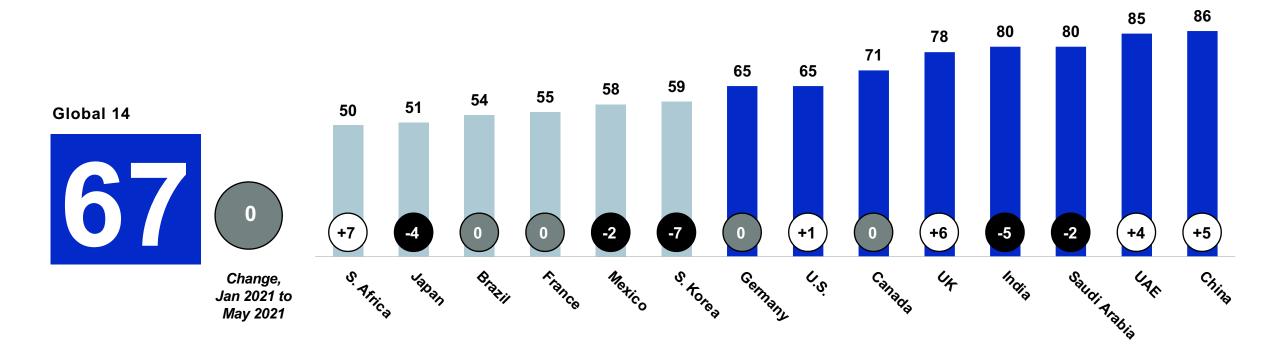
TRUST IN THE WORLD HEALTH ORGANIZATION INCREASES IN 8 OF 14 COUNTRIES





TRUST IN NATIONAL HEALTH AUTHORITIES INCREASES IN 8 OF 14 COUNTRIES





1 Boris Johnson Holds Press Conference On Government's COVID-19 Response: Alberto Pezzali - WPA Pool/Getty Images 2 A family member of Covid-19 infected patient carries an empty oxygen tank to refill: Naveen Sharma/SOPA Images/LightRocket via Getty Images 3 YOOX Net-A-Porter Offices, London, United Kingdom. Architect: Grimshaw, 2017: Anthony Weller/View Pictures/Universal Images Group via Getty Images 4 Protesters hold a demonstration against lockdowns: Jonas Gratzer/LightRocket via Getty Images 5 Brazil Fears New Surge Of COVID-19: Mario Tama/Getty Images 6 Windmills: Jerry Zhang/Unsplash 7 MEXICO-HEALTH-VIRUS-VACCINES: PEDRO PARDO/AFP via Getty Images 8 Olympics: Chip Somodevilla/Getty Images

