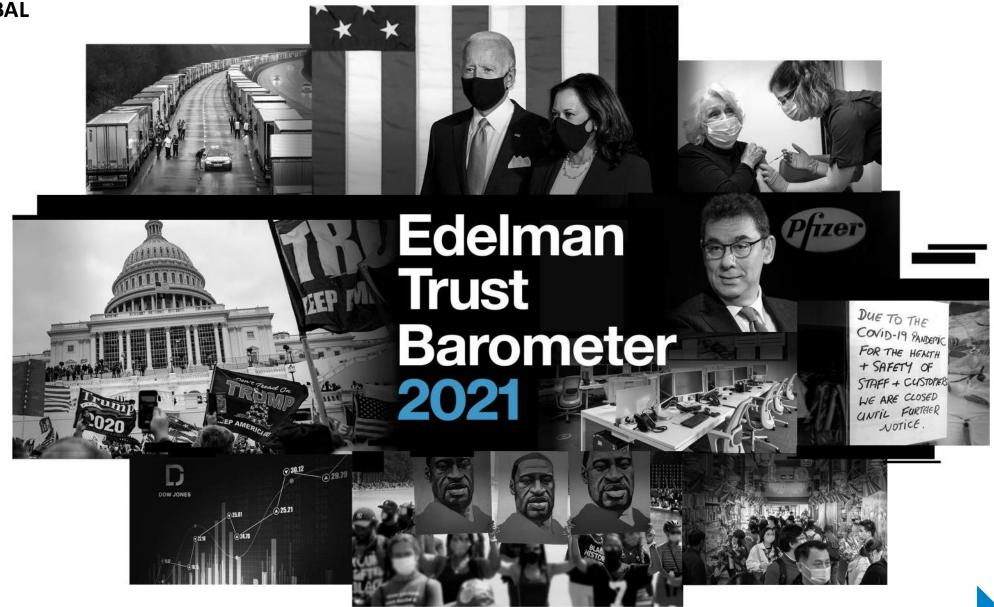
HEALTHCARE SECTOR: GLOBAL



Edelman

21st ANNUAL EDELMAN TRUST BAROMETER

Methodology

-

Online survey in 28 countries* 33,000+ respondents

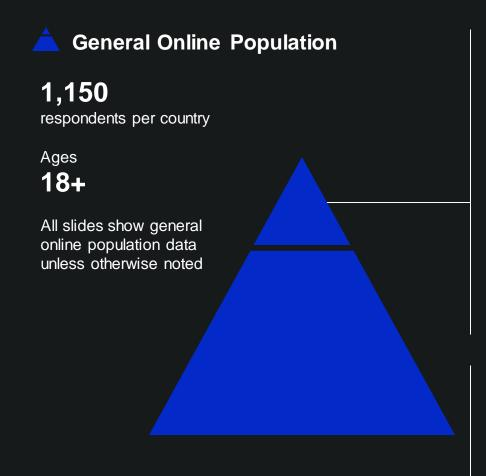
2021 Edelman Trust Barometer fieldwork conducted from October 19 to November 18, 2020

*The 2021 Trust Barometer 27-market global averages (for the general population, mass population and informed public) do not include Nigeria

27-market global data margin of error: General population +/- 0.6% (N=31,050); informed public +/- 1.3% (N=6,000); mass population +/- 0.6% (N=25,050+); half-sample global general online population +/- 0.8% (N=15,525).

Country-specific data margin of error: General population +/- 2.9% (N=1,150); informed public +/- 6.9% (N=min 200, varies by country), except for China and U.S. +/- 4.4% (N=500) and Nigeria +/- 9.8% (N=100); mass population +/- 3.0% to 3.6% (N=min 736, varies by country), except for Nigeria +/- 2.9% (N=1,125).

U.S. Post-Election Supplement margin of error: +/- 2.5% (N=1,500). U.S. Post-Election Supplement ethnicity-specific data margin of error: Non-Hispanic White +/- 3.3% (N=894); all others +/- 4.0 (N=607).





Informed Public

500 respondents in U.S. and China;100 respondents in Nigeria;200 in all other countries

Represents 17% of total global population

Must meet 4 criteria:

- ► Age **25-64**
- College-educated
- ► In top **25**% of household income per age group in each country
- Report significant engagement in public policy and business news



Mass Population

All population not including informed public

Represents **83%** of total global population



U.S. Post-Election Supplement

1,500 U.S. respondents, fielded December 14 to 18, 2020

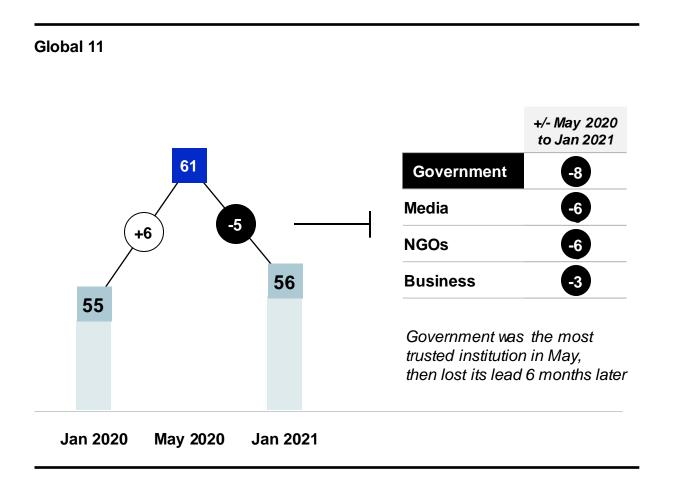
21 YEARS OF TRUST

2001	2002	2003	2004	2005	2006	2007	2008	2009	2010	2011
Rising Influence of NGOs	Fall of the Celebrity CEO	Earned Media More Credible Than Advertising	U.S. Companies in Europe Suffer Trust Discount	Trust Shifts from "Authorities" to Peers	A "Person Like Me" Emerges as Credible Spokesperson	Business More Trusted Than Government and Media	Young People Have More Trust in Business	Trust in Business Plummets	Performance and Transparency Essential to Trust	Business Must Partner With Government to Regain Trust
	2012	2013	2014	2015	2016	2017	2018	2019	2020	2021
	Fall of Government	Crisis of Leadership	Business to Lead the Debate for Change	Trust is Essential to Innovation	Growing Inequality of Trust	Trust in Crisis	The Battle for Truth	Trust at Work	Trust: Competence and Ethics	Declaring Information Bankruptcy

SPRING TRUST BUBBLE BURSTS; BIGGEST LOSS FOR GOVERNMENT

Distrust Neutral Trust Change, wave to wave (1-49) (50-59) (60-100)

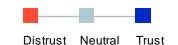
Trust Index, 11 countries included in the 2020 Trust Barometer Spring Update



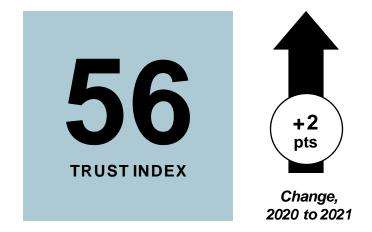
Government	+/- Jan 2020 to May 2020	+/- May 2020 to Jan 2021
S. Korea	+16	-17
UK	+24	-15
China	+5	-13
Mexico	+12	-12
Canada	+20	-11
India	+6	-8
U.S.	+9	-6
Germany	+19	-5
Japan	-5	1
Saudi Arabia	+5	-1
France	+13	+2

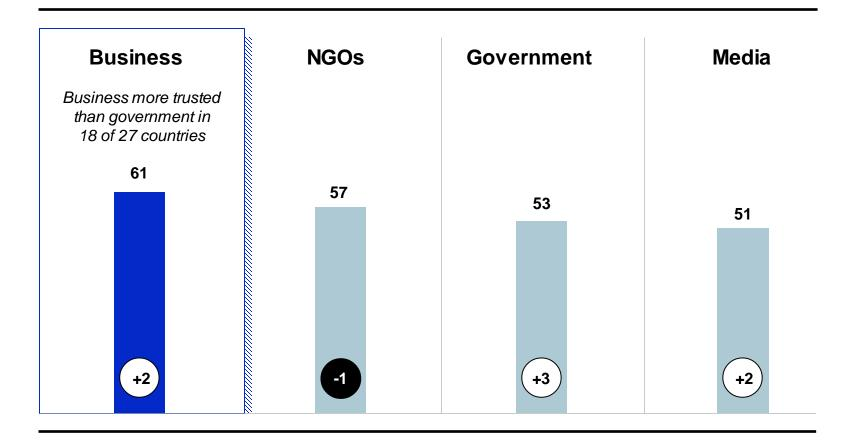
BUSINESS BECOMES ONLY TRUSTED INSTITUTION

Percent trust









TRUST IS LOCAL: MY EMPLOYER A MAINSTAY OF TRUST

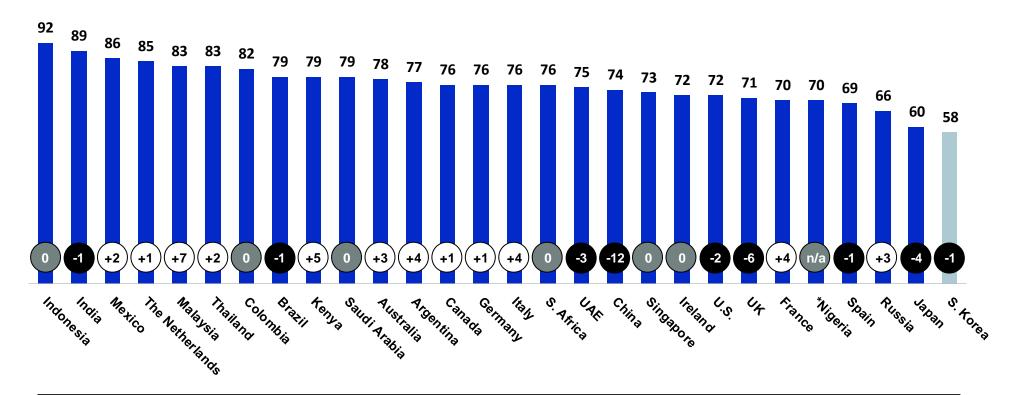


Percent trust in my employer

Global 27



Trust in my employer stable or rising in 18 of 27 countries





TRUST INEQUALITY SPREADS FURTHER

Trust Index



Mass population 16 points less trusting

2021 Edelman Trust Barometer. The Trust Index is the average percent trust in NGOs, business, government and media. TRU_INS. Below is a list of institutions. For each one, please indicate how much you trust that institution to do what is right. 9-point scale; top 4 box, trust. Informed public and mass population, 27-mkt avg. *Nigeria not included in the global average

2021 Informed public 68 Global 27 86 India 86 Saudi Arabia 83 Indonesia 82 China The Netherlands 79 79 UAE 78 Malaysia 77 Australia 76 Singapore 75 Thailand 66 Italy 66 Mexico 65 France 65 Kenya 65 S. Africa 64 Canada 63 Ireland 62 Brazil 62 Germany 62 U.S. 59 Colombia 59 S. Korea 59 UK 57 Spain 56 Argentina 52 Japan

52

Nigeria*

Russia



44

44

43

43

39

Spain

S. Korea

U.S.

UK

Japan

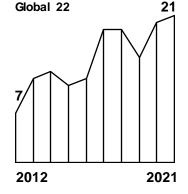
Russia

13

Record trust inequality

DOUBLE-DIGIT TRUST INEQUALITY IN RECORD NUMBER OF COUNTRIES

Nr. of countries with double-digit trust inequality



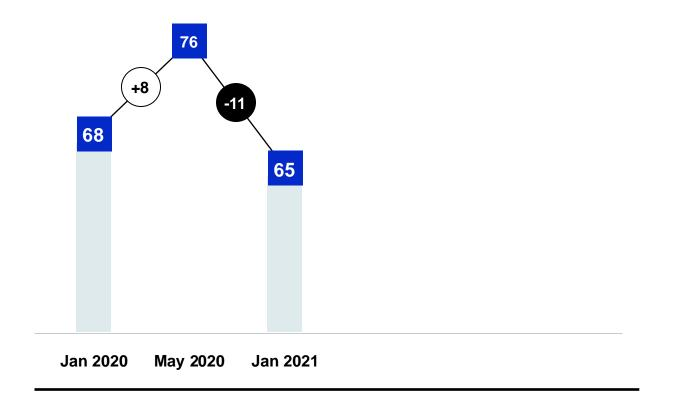
 \perp

TRUST IN HEALTHCARE UNDER STRESS

SPRING TRUST BUBBLE BURSTS FOR HEALTHCARE SECTOR

Trust in healthcare, 11 countries included in the 2020 Trust Barometer Spring Update

Global 11, trust in healthcare



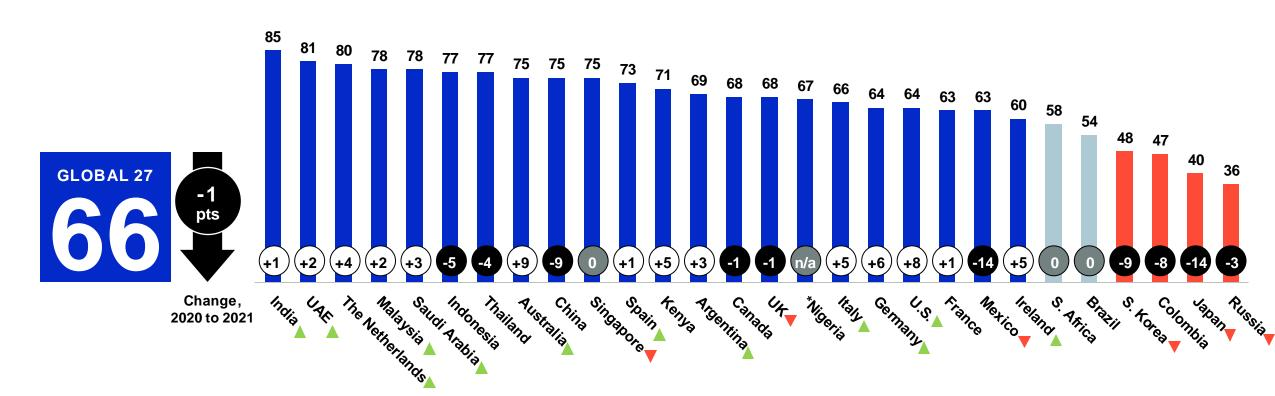


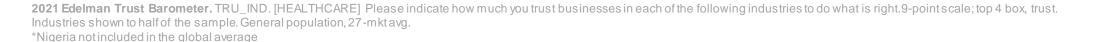
Countries	+/- Jan 2020 to May 2020	+/- May 2020 to Jan 2021
Mexico	+6	-20
China	+8	-17
Canada	+14	-15
S. Korea	+2	1
UK	+9	-10
U.S.	+18	-10
Japan	-5	-9
Germany	+14	-8
Saudi Arabia	+9	-6
France	+6	-5
India	+5	-4

VOLATILE YEAR CREATES RECORD HIGHS AND RECORD LOWS FOR TRUST IN HEALTHCARE

Percent trust in healthcare sector





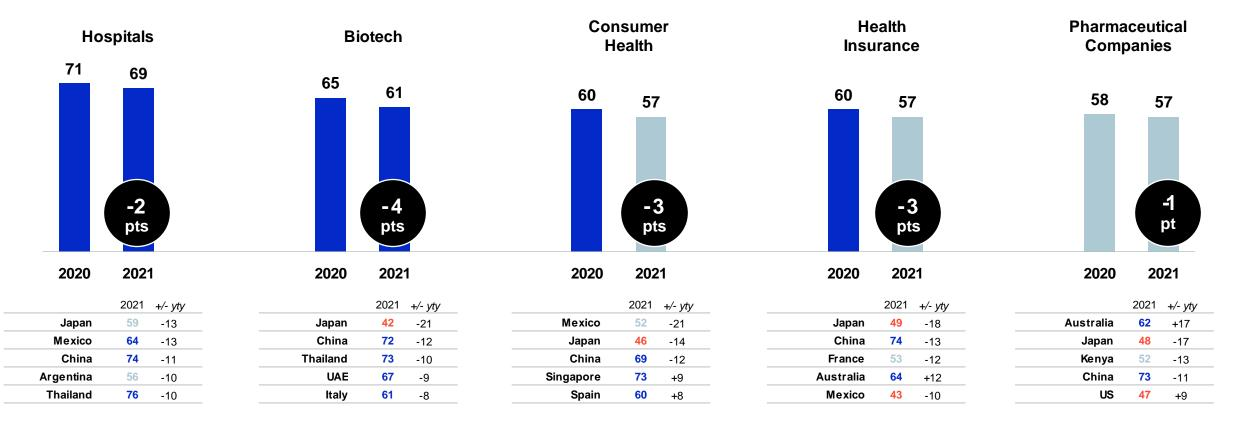


(+)

TRUST DECLINES ACROSS HEALTHCARE SUBSECTORS

Percent trust





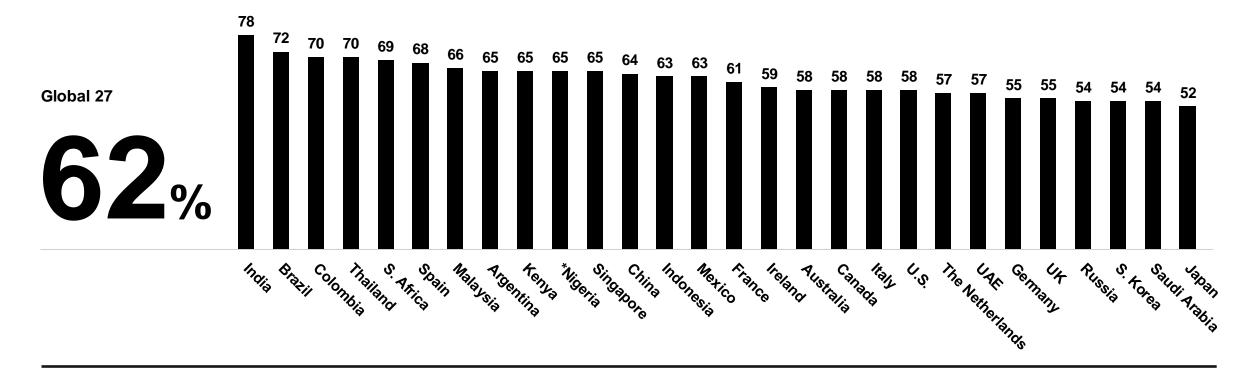
2021 Edelman Trust Barometer. TRU_SUB_HEA. Now thinking about specific sectors within the health industry, please indicate how much you trust businesses in each of the following sectors to do what is right. 9-point scale; top 4 box, trust. Question asked of one-fifth of the sample. General population, 27-mkt avg.



PANDEMIC BURDENING MOST VULNERABLE

Percent who agree

Those with less education, less money and fewer resources are being unfairly burdened with most of the suffering, risk of illness and need to sacrifice due to the pandemic





IMPROVING HEALTHCARE TOPS LIST OF SOCIETAL PRIORITIES

Change in importance since last year (more important minus less important)

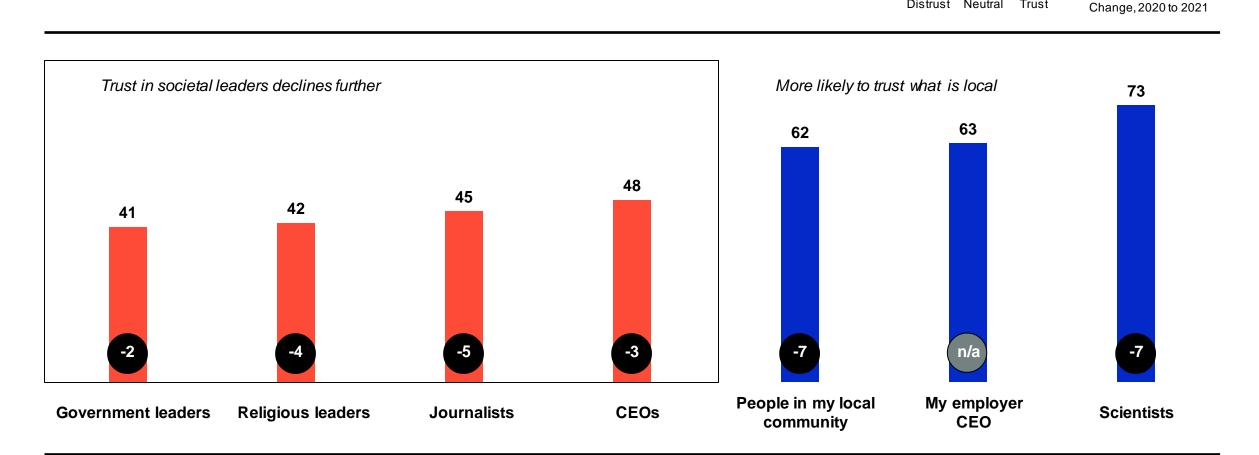
Improving healthcare ranks as #1 priority in 26 of 28 countries measured

2021 Edelman Trust Barometer. IMP_POL_PRIORITIES. For each of the following issues and challenges, please indicate whether our country addressing it has become more important to you, less important to you, or has stayed the same in importance, since last year. 5-point scale; top 2 box; more important; bottom 2 box, less important. General population, 27-mkt avg. Net change is the difference between more and less important.

Change in importance since last year	Net change	More Important	Less Important
Improving our healthcare system	+62	70	8
Addressing poverty in this country	+53	62	9
Improving our education system	+53	62	9
Addressing climate change	+51	61	10
Finding ways to combat fake news	+50	60	10
Protecting people's individual freedoms	+50	59	9
Closing the economic and social divide	+48	58	10
Addressing discrimination and racism	+42	53	11

SOCIETAL LEADERS NOT TRUSTED TO DO WHAT IS RIGHT

Percent trust



Distrust Neutral Trust

SOCIETAL LEADERS AND MEDIA SUSPECTED OF LIES AND MISINFORMATION

Percent who worry

Our government leaders are purposely trying to mislead people by saying things they know are false or gross exaggerations Business leaders
are purposely trying to
mislead people by saying things
they know are false
or gross exaggerations

Journalists and reporters are purposely trying to mislead people by saying things they know are false or gross exaggerations

上

57%

_

56%

59%

BELIEVE SCIENTISTS MOTIVATED BY FINANCIAL, POLITICAL AGENDAS

Percent who agree

I believe that scientists
design their research to
ensure that their results
will support their, or their
employer's financial gain

The government exerts
pressure on its scientists to
express support for its
policies even if that means
contradicting what the data and
research actually say

I believe that scientists
design their research to
ensure that their results
will support their own
political agendas

54%

50%

48%

PUBLIC HEALTH EXPERTS LOSE TRUST DURING PANDEMIC

Percent trust

Global 11



Percent who agree

Global 27









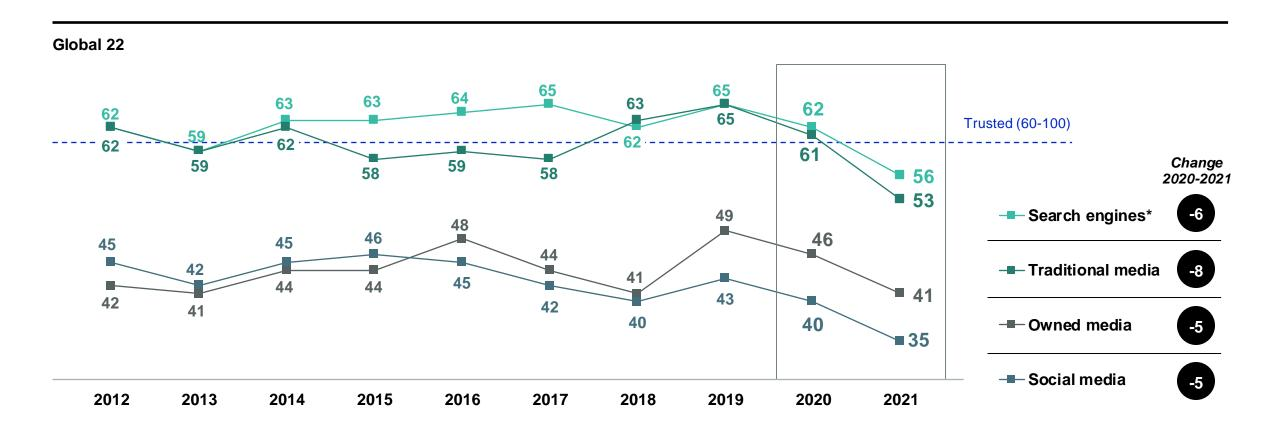
46%

It has been difficult for them to find reliable and trustworthy information about the virus and its effects

RAGING INFODEMIC FURTHER THREATENS PUBLIC HEALTH

TRUST IN ALL INFORMATION SOURCES AT RECORD LOWS

Percent trust in each source for general news and information

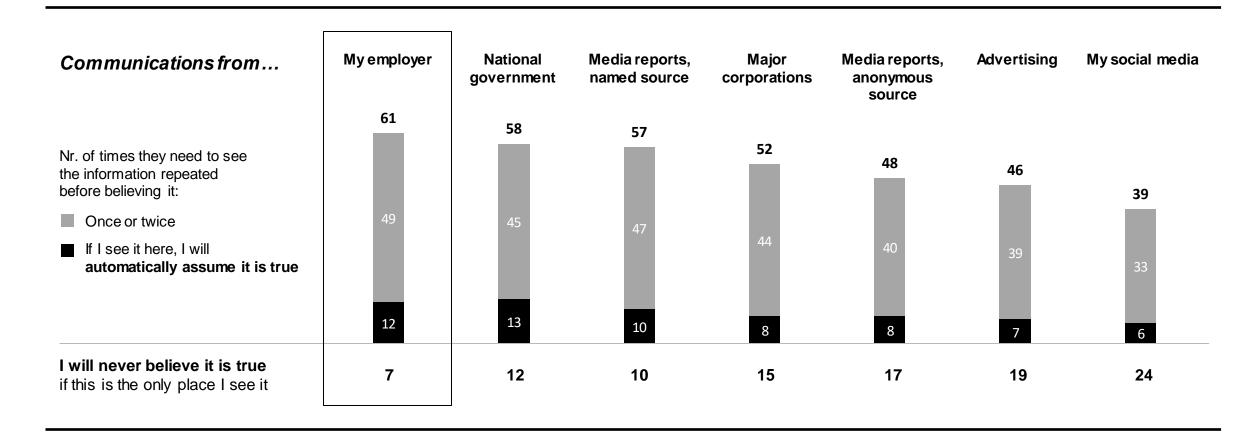






EMPLOYER MEDIA MOST BELIEVABLE

Percent who believe information from each source automatically, or after seeing it twice or less



PRIORITIES SHIFT: MY INFORMATION LITERACY NOW MATTERS MORE

Change in importance since last year (more important minus less important)

2021 Edelman Trust Barometer. IMP_VALUES. For each of the following, please indicate whether it has become more important to you, less important to you, or has stayed the same in importance, since last year. 5-point scale; top 2 box; more important; bottom 2 box, less important. Question asked of half of the sample. General population, 27-mkt avg. Net change is the difference between more and less important.

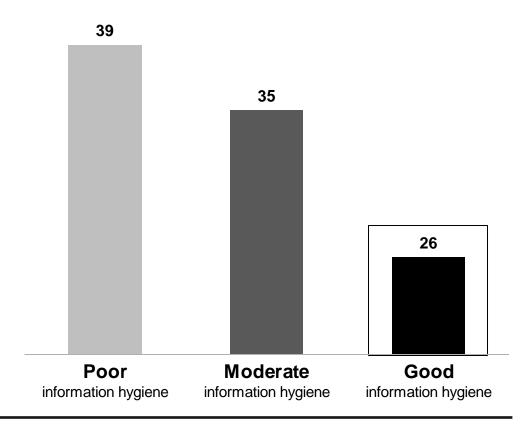
Change in importance since the start of the year	Net change	More Important	Less Important	
Prioritizing my family and their needs	+56	64	8	
Increasing my media and information literacy	+46	55	9	
Increasing my science literacy	+43	52	9	
Being politically aware	+39	51	12	
Speaking out when I see the need for changes and reforms	+36	47	11	

ONLY 1 IN 4 HAVE GOOD INFORMATION HYGIENE

Percent in each segment

Information hygiene:

- 1. News engagement
- 2. Avoid information echo chambers
- 3. Verify information
- 4. Do not amplify unvetted information

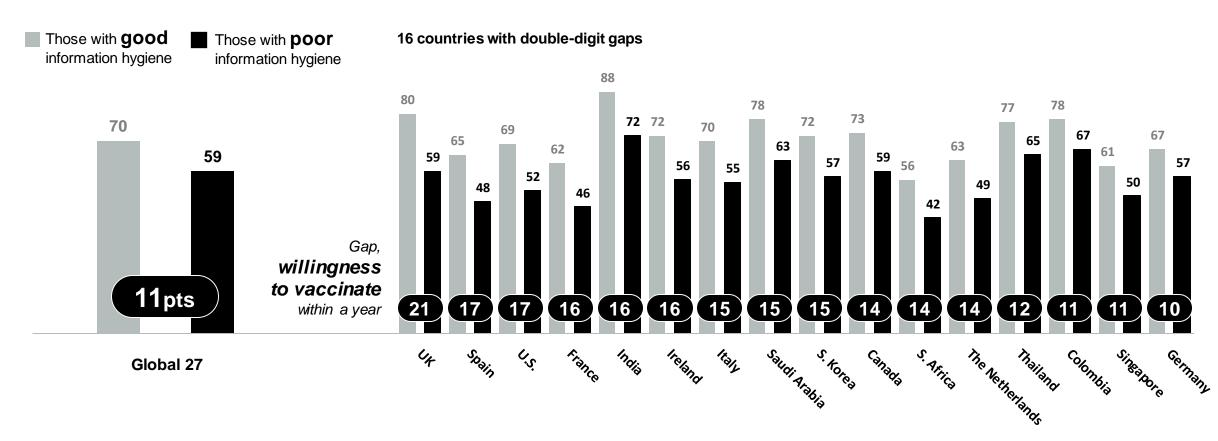


57% of respondents share or forward news items that they find to be interesting

Of those, **only 29%** have good information hygiene

POOR INFORMATION HYGIENE THREATENS PANDEMIC RECOVERY

Percent who say they will take the COVID-19 vaccine within a year



2021 Edelman Trust Barometer. VACCINE1. If and when a COVID-19 vaccine becomes available will you take it? Code 1, yes as soon as possible; code 2, yes, within a year. Question asked of half of the sample. CV1_Q3. Please indicate your level of agreement with the statements below using a nine-point scale where one means "strongly disagree" and nine means "strongly agree".

9-point scale; top 4 box, agree. Question asked of half of the sample. General population, 27-mkt avg, by hygiene level. For full details on how the Information Hygiene Scale was built, please refer to the Technical Appendix.

 \perp

BUILDING TRUST IN THE HEALTHCARE SECTOR

BUSINESS EXPECTED TO FILL VOID LEFT BY GOVERNMENT

Percent who agree

CEOs should step in

when the government does not fix societal problems

CEOs should take the lead

on change rather than waiting for government to impose change on them

CEOs should hold themselves accountable to the public and not just to the board of directors or stockholders

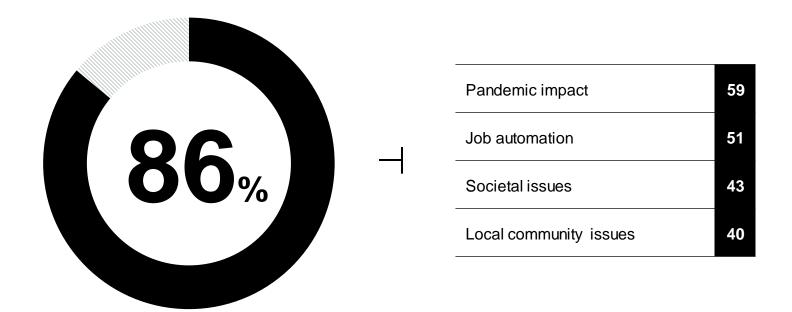
68%

66%

65%

CEOS MUST LEAD ON SOCIETAL ISSUES

I expect CEOs to publicly speak out about one or more of these societal challenges



BUSINESS GAINS THE MOST TRUST BY BEING A GUARDIAN OF INFORMATION QUALITY

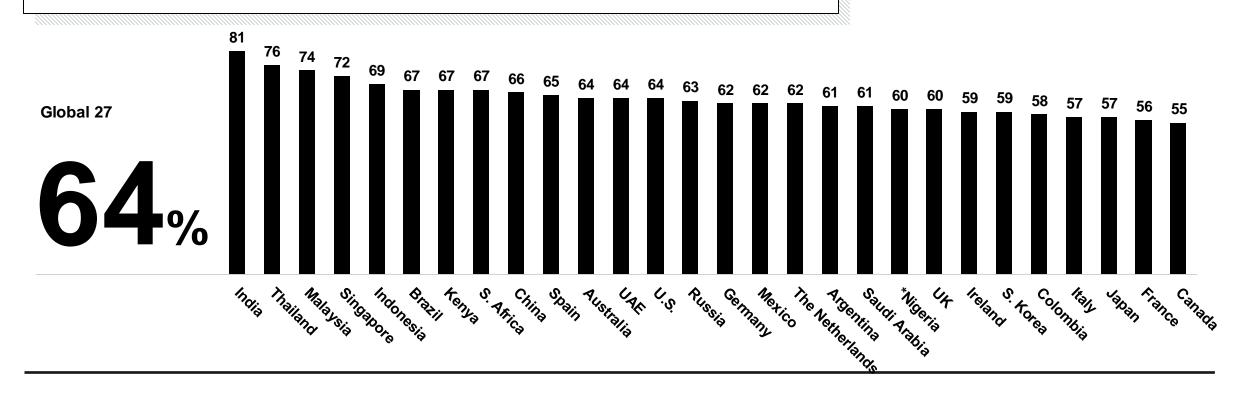
Percent increased likelihood of trusting business associated with performing well on each action

When these actions are performed well	Increased likelihood of trust			
Guarding information quality	+5.8%			
Embracing sustainable practices	+5.7%			
Robust COVID-19 health and safety response	+4.8%			
Driving economic prosperity	+4.7%			
Long-term thinking over short-term profits	+4.6%			

TRANSPARENCY AND EDUCATION ESSENTIAL TO BUILDING TRUST IN VACCINE

Percent who agree

I will need to understand the science and development process used to create a COVID-19 vaccine before I will fully trust that it is safe





URGENT NEED TO ADDRESS VACCINE HESITANCY AMONG HEALTHCARE WORKERS

Percent who say they will take the COVID-19 vaccine within the next year, among sector employees

All employees, global 27

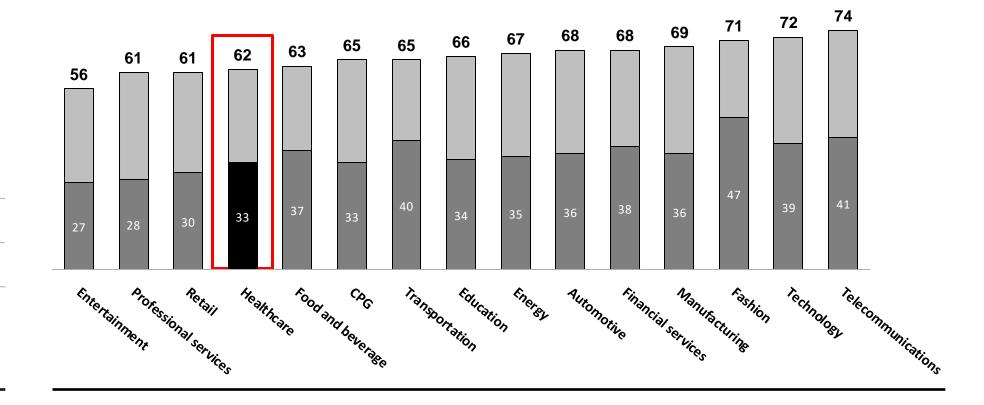


Willing to vaccinate...

34 Six months to one year

31 As soon as possible

Only 1 in 3 ready to take the vaccine as soon as possible




CONSUMERS AND EMPLOYEES EXPECTED TO HAVE A SEAT AT THE TABLE

Percent who agree









I am more likely now than a year ago to voice my objections to management or engage in workplace protest

EMERGING FROM INFORMATION BANKRUPTCY

1

Business: Embrace expanded mandate

Be a leader and speak out on social issues – especially how you plan to improve the healthcare system and keep people safe. 2

Lead with facts, act with empathy

Healthcare leaders must apply straight talk to their scientific milestones, as well as address people's fears with empathy. 3

Provide trustworthy content

Be a concrete source of information, especially on vaccines, and help increase science literacy levels.

4

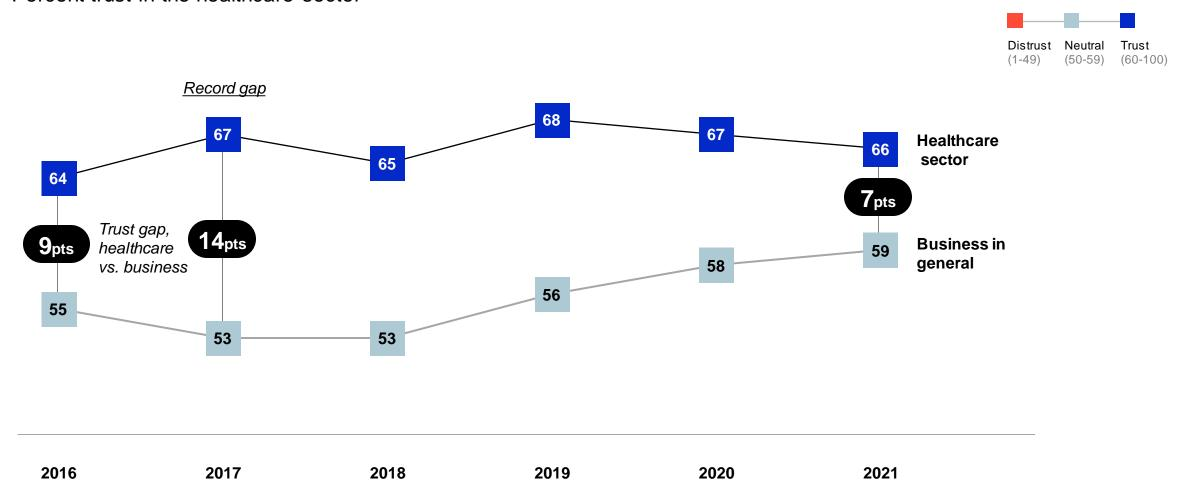
Don't go it alone

Healthcare companies must partner with government, NGOs and each other to solve societal problems, particularly the pandemic and inequities.

APPENDIX

TRUST IN HEALTHCARE AHEAD OF BUSINESS

Percent trust in the healthcare sector



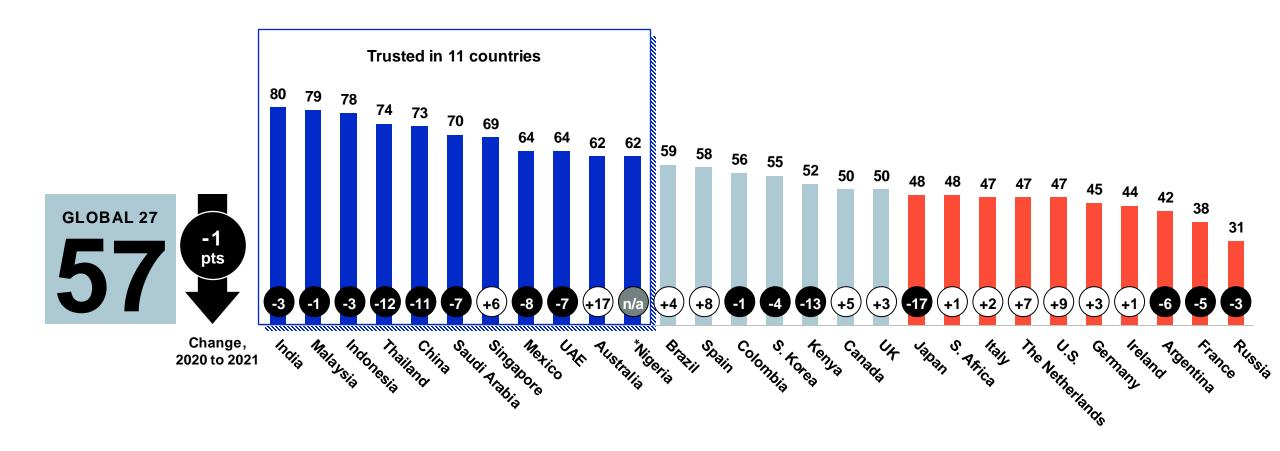
2021 Edelman Trust Barometer. TRU_IND. [HEALTHCARE] Please indicate how much you trust businesses in each of the following industries to do what is right. 9-point scale; top 4 box, trust. Industries shown to half of the sample. TRU_INS. [BUSINESS] Below is a list of institutions. For each one, please indicate how much you trust that institution to do what is right. 9-point scale; top 4 box, trust. General population, 22-mkt avg.



TRUST IN PHARMACEUTICAL COMPANIES DECREASES IN 15 OF 27 COUNTRIES



Percent trust



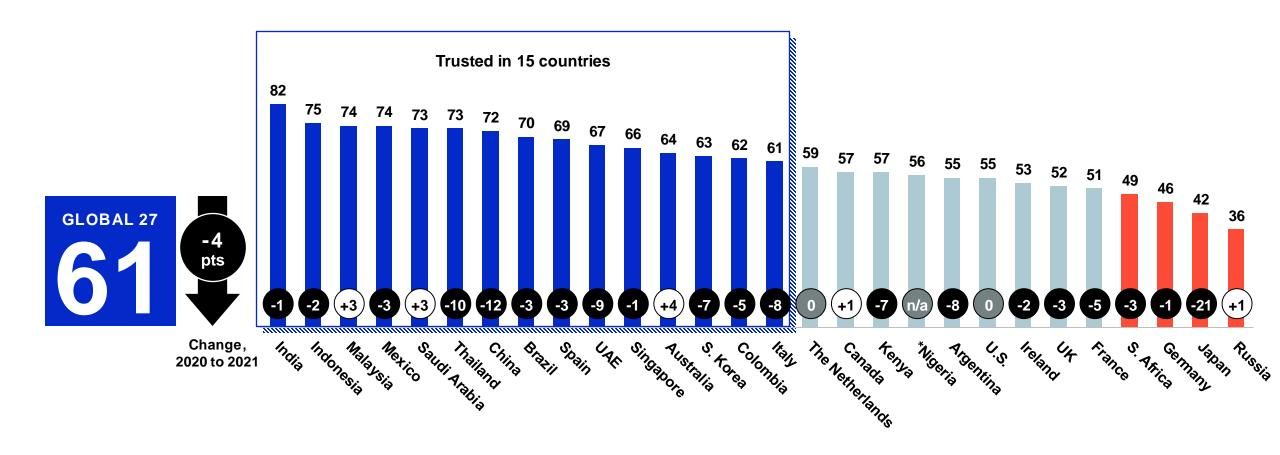
2021 Edelman Trust Barometer. TRU_SUB_HEA. [PHARMACEUTICAL COMPANIES] Now thinking about specific sectors within the health industry, please indicate how much you trust businesses in each of the following sectors to do what is right. 9-point scale; top 4 box, trust. Question asked of one-fifth of the sample. General population, 27-mkt avg.



TRUST IN BIOTECH/LIFE SCIENCES DECREASES IN 20 OF 27 COUNTRIES



Percent trust



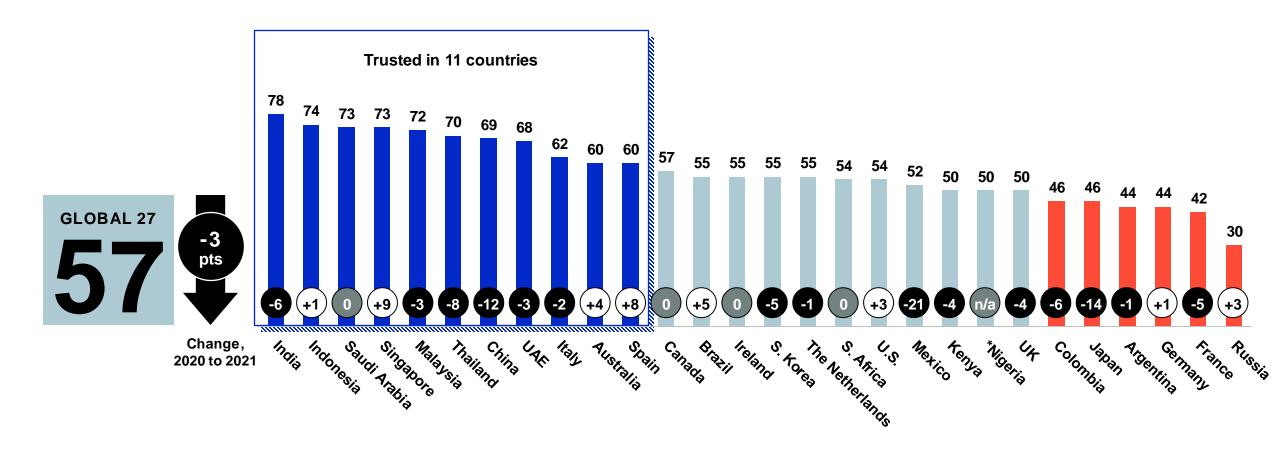
2021 Edelman Trust Barometer. TRU_SUB_HEA. [BIOTECH/LIFE SCIENCES] Now thinking about specific sectors within the health industry, please indicate how much you trust businesses in each of the following sectors to do what is right. 9-point scale; top 4 box, trust. Question asked of one-fifth of the sample. General population, 27-mkt avg.



TRUST IN CONSUMER HEALTH DECREASES IN 15 OF 27 COUNTRIES



Percent trust



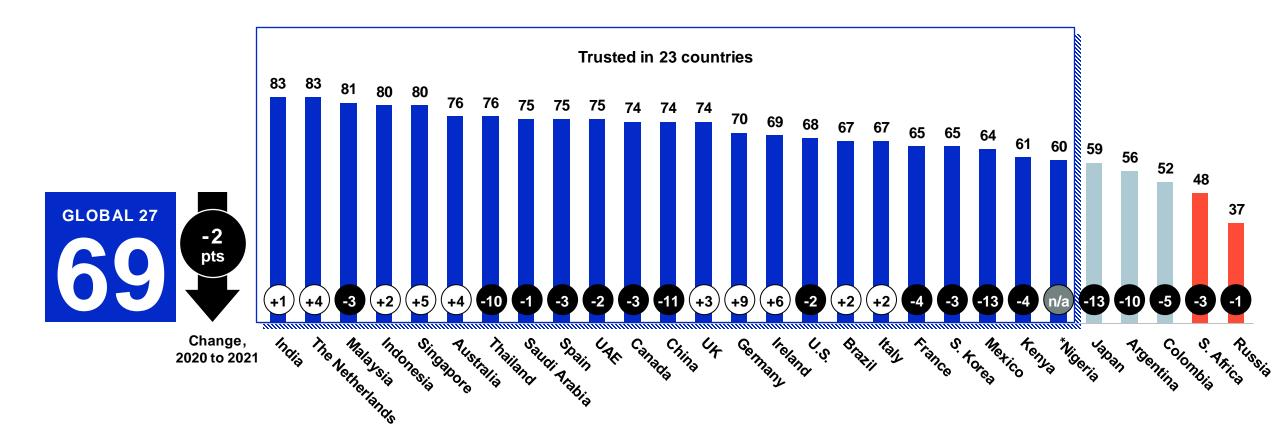
2021 Edelman Trust Barometer. TRU_SUB_HEA. [CONSUMER HEALTH] Now thinking about specific sectors within the health industry, please indicate how much you trust businesses in each of the following sectors to do what is right. 9-point scale; top 4 box, trust. Question asked of one-fifth of the sample. General population, 27-mkt avg.



TRUST IN HOSPITALS DECREASES IN 17 OF 27 COUNTRIES



Percent trust



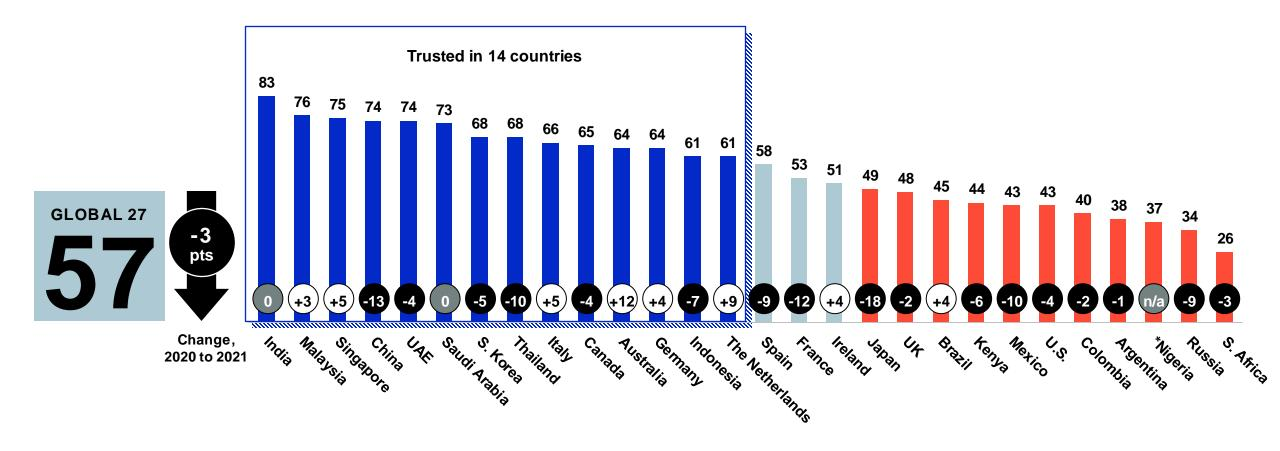




TRUST IN HEALTH INSURANCE DECREASES IN 17 OF 27 COUNTRIES



Percent trust



2021 Edelman Trust Barometer. TRU_SUB_HEA. [HEALTH INSURANCE] Now thinking about specific sectors within the health industry, please indicate how much you trust businesses in each of the following sectors to do what is right. 9-point scale; top 4 box, trust. Question asked of one-fifth of the sample. General population, 27-mkt avg.



HEALTH SUBSECTORS OVER TIME

Percent trust in each subsector

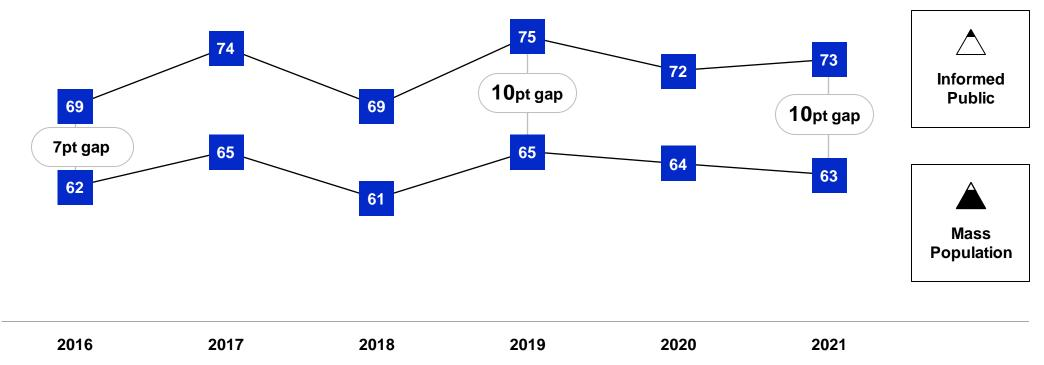


Subsector	2015	2016	2017	2018	2019	2020	2021	6yr. Trend
Hospitals	65	69	72	74	73	71	70	+5
Biotech	60	62	64	64	64	65	61	+1
Health insurance	55	58	60	62	63	61	59	+4
Consumer health	55	58	58	59	60	59	57	+2
Pharmaceutical companies	55	55	56	56	57	56	56	+1
								diminini.

HEALTHCARE TRUST INEQUALITY RETURNS TO RECORD HIGHS

Percent trust in healthcare





Trust

(60-100) Neutral (50-59)

Distrust (1-49)